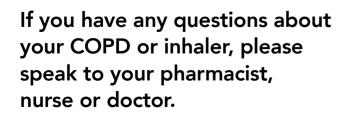


### ABOUT THIS GUIDE

You have received this guide because you have been prescribed a SPIOLTO® Respimat® inhaler to help treat your COPD (chronic obstructive pulmonary disease).1

The guide tells you how your SPIOLTO® Respimat® works, how to use it correctly and where to find additional support and resources.



### COPD AND YOU

COPD is a group of long-term conditions that make it difficult to breathe.<sup>2,3</sup> This is because of damage to the lungs.<sup>2,3</sup>

The air sacs between the lungs collapse (emphysema) and the airways become inflamed and narrow (chronic bronchitis).<sup>2,3</sup>

Your symptoms might be making it harder to carry out your everyday tasks and can include: <sup>3</sup>



Increasing shortness of breath when active



Frequent chest infections



A persistent chesty cough with phlegm

The good thing is that you can do a lot to help manage your symptoms by:<sup>1,3</sup>



Taking your prescribed medicine as instructed



Following the advice your pharmacist, nurse or doctor has given you

## WHY YOU'VE BEEN PRESCRIBED SPIOLTO® RESPIMAT®

You have been prescribed SPIOLTO<sup>®</sup> Respimat<sup>®</sup>, which contains two medicines called bronchodilators that help you breathe more easily.<sup>1</sup>



The two bronchodilators work in different ways to open the airways up, making it easier for air to get in and out of your lungs<sup>1</sup>



As COPD is a long-term condition, you need to take your SPIOLTO®
Respimat® at the same time everyday to help relieve your symptoms, and not only when you experience breathing problems¹

### SOME FACTS ABOUT YOUR MEDICINE



You should breathe slow and steady when using the Respimat® inhaler<sup>1</sup>

This is because Respimat® produces a slow-moving, longlasting soft mist to deliver the medication to your lungs<sup>4,5</sup>



Did you know?

Respimat® is reusable<sup>1</sup>



Respimat<sup>®</sup> can be used with up to six cartridges<sup>1</sup>

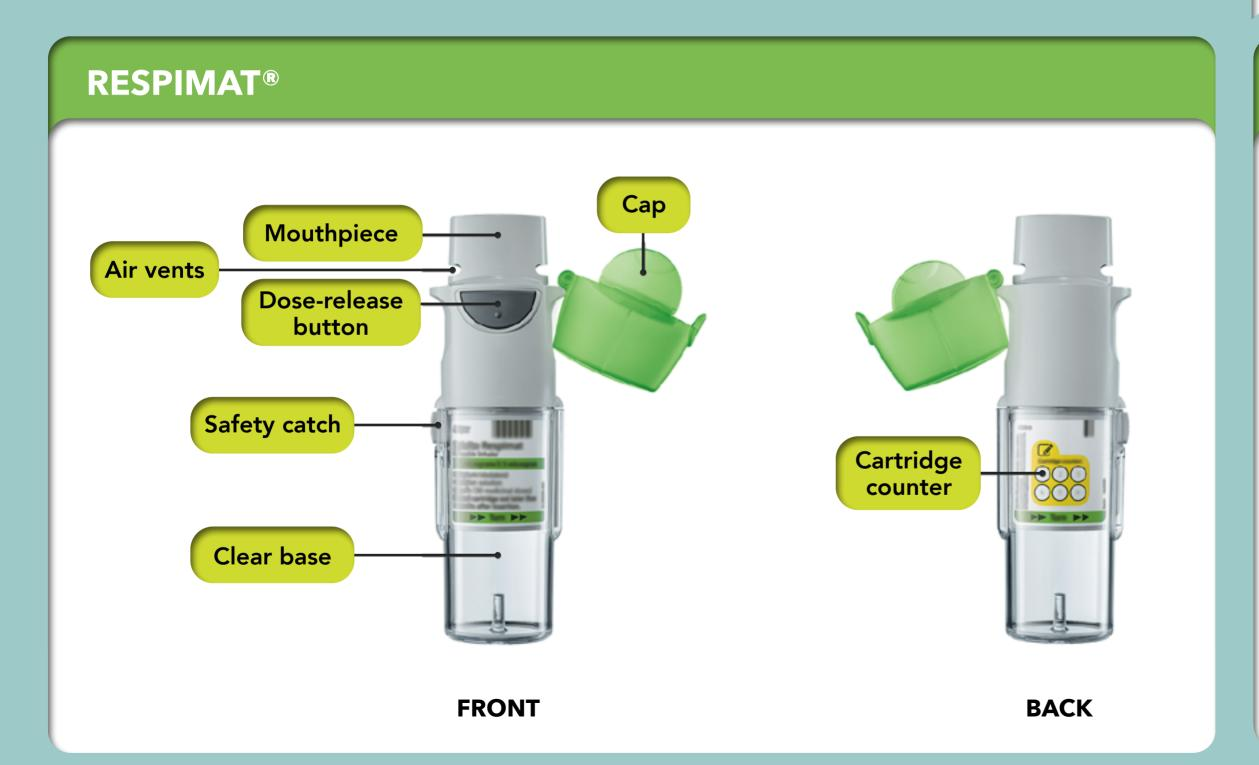
Replace the refill cartridge at the end of each month instead of throwing away your inhaler



### **INTRODUCING YOUR**

### SPIOLTO® RESPIMAT® INHALER¹

If you need help with loading and preparing your SPIOLTO® Respimat® inhaler, please talk to your pharmacist, nurse or doctor.





## HOW TO USE YOUR SPIOLTO® RESPIMAT® INHALER

Once a month: load the cartridge into your inhaler and prepare it for use<sup>1</sup>

#### **HOW TO LOAD YOUR INHALER<sup>1</sup>**



#### Remove clear base

Keep the cap closed

Press the safety catch and pull off the clear base



#### Insert cartridge

Insert the cartridge into the inhaler

Place the inhaler on a firm surface and push down firmly until it clicks into place




#### Replace clear base

Put the clear base back into place until it clicks

Tick-off how many cartridges you've used with your inhaler on its label

Now it's time to prepare your inhaler for use...

#### **HOW TO PREPARE YOUR INHALER FOR USE<sup>1</sup>**



#### Turn

Keep the cap closed and turn the clear base in the direction of the arrows on the label until it clicks (half a turn)



#### Open

Open the cap until it opens fully



#### **Press**

Point the inhaler towards the ground, press the dose-release button, then close the cap

Repeat steps 4-6 until a cloud is visible. Then repeat steps 4-6 three more times

Your inhaler is now ready to use and will deliver 60 puffs (30 doses)

## EVERY DAY USE OF YOUR SPIOLTO® RESPIMAT® INHALER

#### TAKE TWO PUFFS ONCE A DAY1



#### Turn

Keep the cap closed and turn the clear base in the direction of the arrows on the label until it clicks (half a turn)



#### Open

Open the cap until it opens fully



#### **Press**

Breathe out slowly and fully, then close your lips around the mouthpiece

While taking in a slow, deep breath, press the dose-release button; keep breathing in slowly

Hold your breath for 10 seconds or for as long as comfortable

Once complete, close the cap

Then repeat turn, open, press once more



Take two puffs, once daily, at roughly the same time each day



If you forget to inhale a dose, inhale just one dose at the usual time the next day. Do not take a double dose to make up for a forgotten dose



SPIOLTO® Respimat® should not be used to treat a sudden attack of breathlessness or wheezing



### REPLACING YOUR SPIOLTO® RESPIMAT® CARTRIDGE<sup>1</sup>

The easy-to-read dose indicator shows you how many puffs your cartridge has left:



60 puffs remain



Less than 10 puffs remain



The cartridge is finished

#### When the cartridge is finished:

- Turn the clear base to loosen it
- Pull the cartridge from the inhaler
- Insert a new cartridge as shown in the 'loading your inhaler' section (page 5)

## HOW TO KNOW WHEN YOU NEED A NEW RESPIMAT® INHALER<sup>1</sup>

You can use each SPIOLTO® Respimat® inhaler with up to 6 cartridges:



Each cartridge contains enough medication for 30 days (60 puffs)



Get a new cartridge before yours runs out, so you are not left without any medication



Remember to tick-off how many cartridges you have used with your inhaler on its label



After 6 months you will receive a replacement reusable inhaler

# FURTHER INFORMATION ABOUT YOUR MEDICINE







#### Find out more about your medicine

If you would like further information about the medicine you are taking, patient information leaflets can be found on the electronic medicines compendium (emc) at:

www.medicines.org.uk/emc/product/6902/pil



#### Reporting side effects

By reporting side effects, you can help provide more information on the safety of your medicine


If you get any side effects, talk to your doctor, pharmacist or nurse

This includes any possible side effects not listed in the package leaflet

You can also report side effects directly via the Yellow Card Scheme at:

www.mhra.gov.uk/yellowcard

Visit these useful websites for tips on managing your COPD, videos and information about your SPIOLTO® Respimat® inhaler:



#### References

1. SPIOLTO® Respimat® Patient Information Leaflet. 2. British Lung foundation. What is COPD? Available from: https://www.blf.org.uk/support-for-you/copd/what-is-copd (accessed December 2020). 3. NHS Choices. Chronic obstructive pulmonary disease (COPD). Available from: https://www.nhs.uk/conditions/chronic-obstructive-pulmonary-disease-copd/ (accessed December 2020). 4. Hochrainer D et al. J Aerosol Med 2005;18:273–282. 5. Ciciliani AM et al. Int J Chron Obstruct Pulmon Dis 2017;12:1565–1577.

This leaflet is solely intended for people in the UK who have been prescribed the SPIOLTO® Respimat® inhaler

